

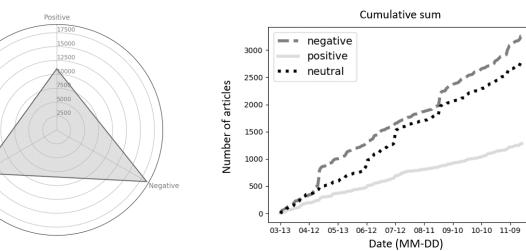
# Safety assurance of automated driving systems. Raising the level of ambition SIP-adus Workshop 2020

12 November 2020 **B. Ciuffo**, K. Mattas, M.C. Galassi

Joint Research Centre

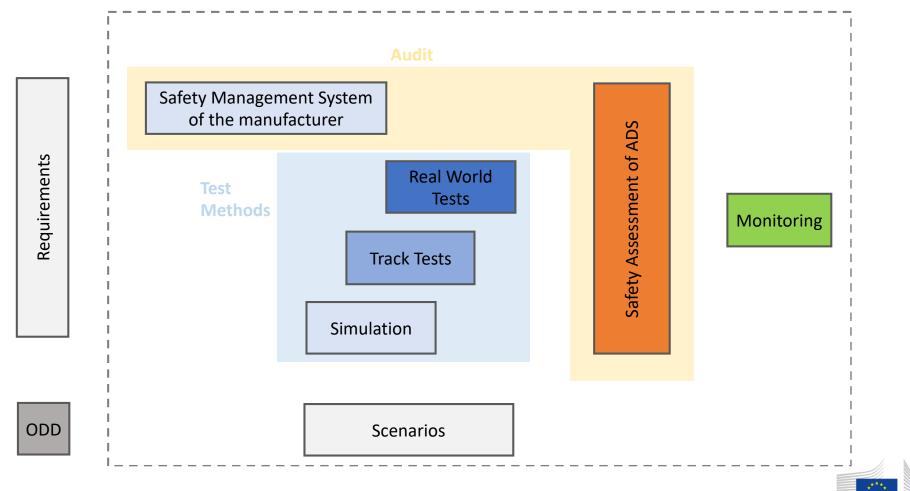
#### The need for safety assurance

- AVs promise to substantially reduce the number of road accidents (90% of accidents caused by human errors)
- There is scepticism in the media and in the public opinion about what
  AVs will deliver
  News Articles Sentiment Share
  - JRC study with European Media Monitor (>45.000 news articles)
  - Eurobarometer survey 496\*
    (>27.000 face to face interviews)





#### Assessment of ADS safety in GRVA/VMAD\*



European

Commission

\* VMAD-13-03 NATM MASTER DOCUMENT

# **Example: ALKS Regulation 81**

- Requirements. The activated system shall:
  - comply with traffic rules
  - not cause any collisions reasonably foreseeable and preventable



# **Example: ALKS Regulation 81**

- Requirements. The activated system shall:
  - comply with traffic rules
  - not cause any collisions reasonably foreseeable and preventable
  - adapt the speed to adjust the distance to a vehicle in front in the same lane to be equal or greater than the minimum following distance.
  - avoid a collision with a cutting in vehicle if If the cutting in vehicle is 30 cm inside the lane and

$$TTC > \frac{u_{rel}}{6*2} + 0.35 s$$

Present speed of the ALKS vehicle		Minimum time gap	Minimum following distance
(km/h)	(m/s)	(s)	(m)
7.2	2.0	1.0	2.0
10	2.78	1.1	3.1
20	5.56	1.2	6.7
30	8.33	1.3	10.8
40	11.11	1.4	15.6
50	13.89	1.5	20.8
60	16.67	1.6	26.7



# System safety requirements (FRAV\*)

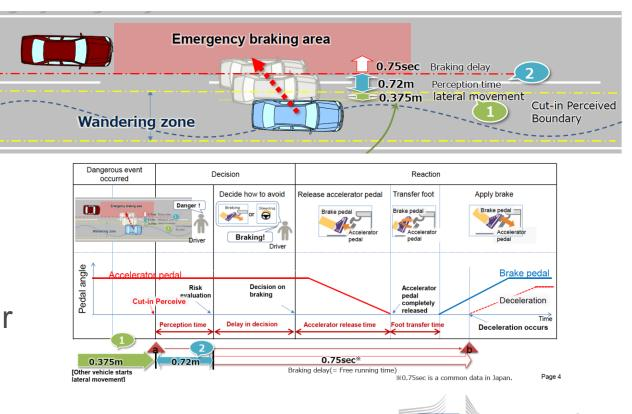
- When in automated mode, the automated/autonomous vehicle should be free of unreasonable safety risks to the driver and other road users and ensure compliance with road traffic regulations. [...] (AVs) shall not cause any traffic accidents that were <u>reasonably foreseeable and</u> <u>preventable</u>
- [The nominal operation of the ADS shall result in <u>equal or safer</u> <u>performance than a human driver</u>. i.e. achieve a neutral or positive risk balance]
- How to assess this?



\* FRAV-02-05-Rev.2

# **Proposal from Japan**<sup>\*</sup>

- Approach based on the definition of an "attentive human driver"\*
- Simplified approach to consider a limited number of input parameters to define preventable scenarios
- The driver model is built using and extensive database of naturalistic traffic situations and general considerations on drivers' behaviour

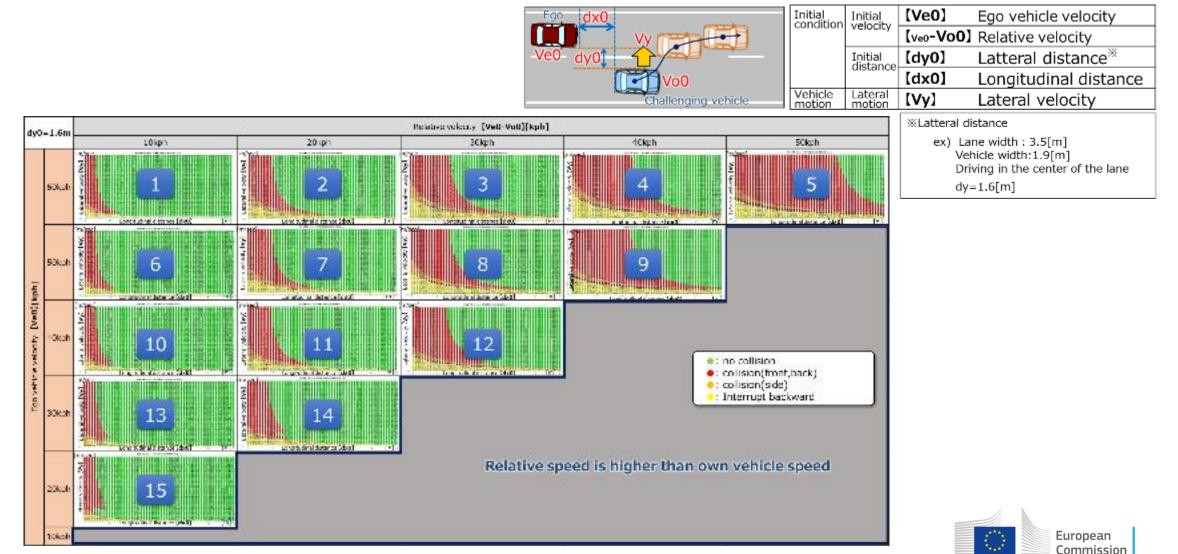


European

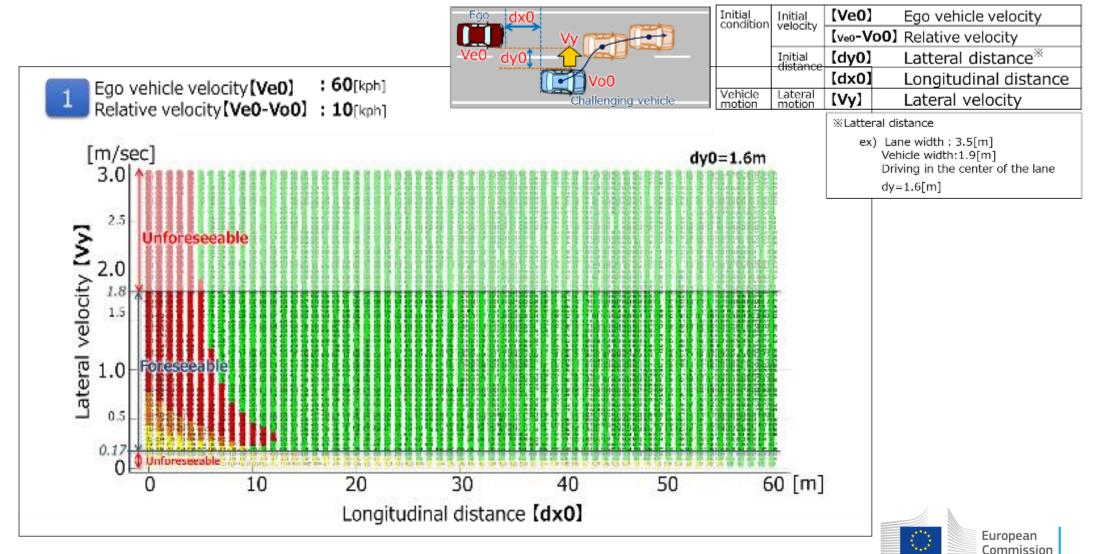
Commission

\* Draft Appendix on Traffic Disturbance Critical Scenarios (21 February 2020)

#### Application of the Japanese approach



# **Application of the Japanese Model**



#### Preventable scenarios – limitations

- The proposed methodology is extremely interesting as it defines in a transparent, simple and analytical way the preventable scenarios
- Given its fundamental role in the definition of the tests that an ADS would be subject to<sup>\*</sup> the JRC has expressed its concerns about a number of limitations inherent of the approach
  - Lack of proper validation of the results.
  - Limited scalability of the approach
  - Limited representativeness of the attentive driver concept
  - Lack of additional contribution to safety by state-of-the-art technologies

\* The method also defines the conditions where ADS **should not be tested** because would lead to an accident for an attentive human driver



## Safety envelope as requirement

 An alternative approach to comparing the performance of an ADS with that of human drivers is the introduction of a safety envelope as system requirement

#### Safety envelope

are correct

• If the vehicle controller is able to keep other traffic **objects away** from this space

If the **parameters** used to derive it

The vehicle will not be responsible to cause an accident

 Common sense rules and kinematic laws are used to derive a mathematical formulation of a safe "envelope"



## Safety-envelope formulation

- Recent developments in ADAS/ADS has led to the development of a few mathematical formulations formalizing the duty of care
  - Advaced surrogate safety metrics
  - NVIDIA's Safety Force Field (SFF)
  - Intel's Mobileye Responsibility-Sensitive Safety (RSS)
  - Fuzzy-logic based frameworks

. . .



#### Example: RSS

No absolute safety: The developers assume that there could not be a perfectly safe vehicle

• Statistical approach is not viable: A LOT of driving hours are required, this must be repeated for every change

 Responsibility: RSS claims that a vehicle abiding by those rules will not be responsible for an accident (without taking sensor failure into account)



#### RSS – 4 "common sense" rules

- Keep a safe distance from the car in front of you, so that if it will brake abruptly you will be able to stop in time
- Keep a safe distance from cars on your side, and when performing lateral manoeuvres and cutting-in to another car's trajectory, you must leave the other car enough space to respond
- You should respect "right-of-way" rules, but "right-of-way" is given not taken
- Be cautious of occluded areas, for example, a little kid might be occluded behind a parked car



# RSS – 5 "common sense" rules (updated)

- Do not hit someone from behind.
- Do not cut-in recklessly.
- Right-of-way is given, not taken.
- Be careful of areas with limited visibility
- If you can avoid an accident without causing another one, you must do it.

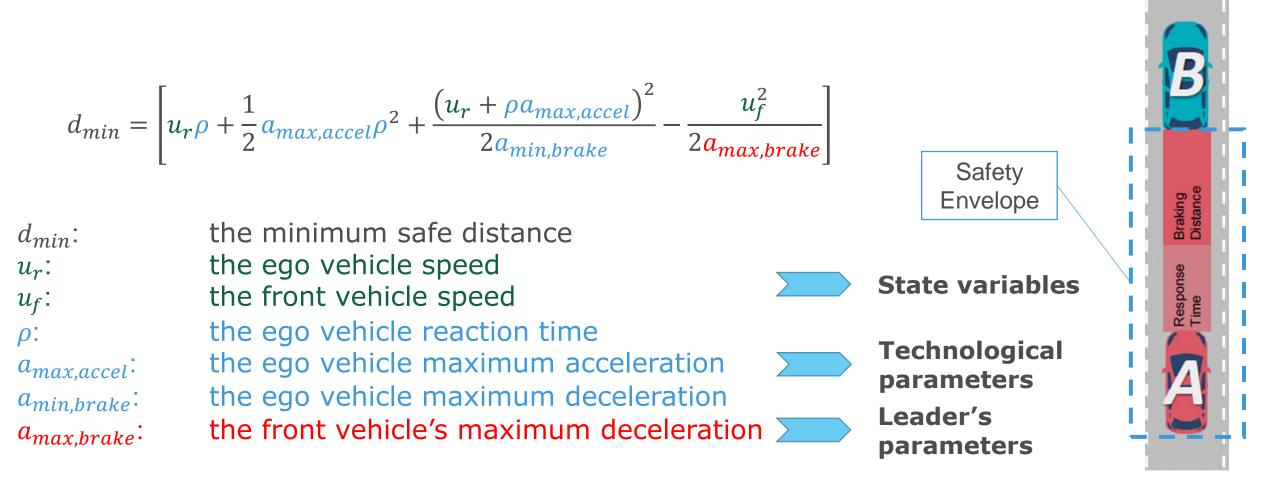


# RSS – Cases

- Longitudinal
- Multiple lanes
- Multiple Geometry and Right-of-Way Rules
- Unconstructed road
- Pedestrians
- Cautiousness with respect to Occlusion



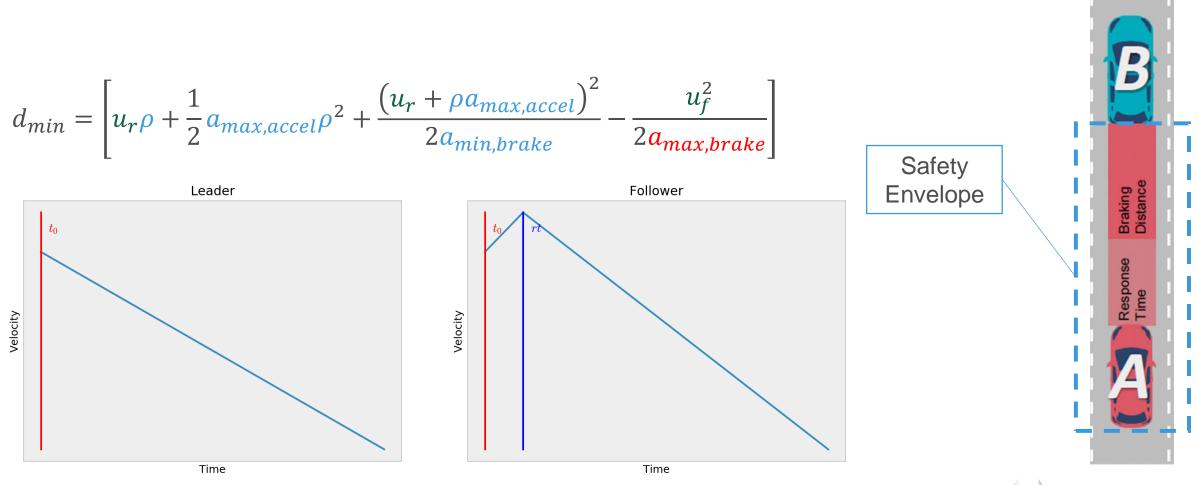
# Example. RSS for longitudinal interaction\*



\*Shalev-Shwartz, S., S. Shammah, and A. Shashua. On a Formal Model of Safe and Scalable Self-Driving Cars. *arXiv:1708.06374 [cs, stat]*, 2017.



#### **RSS** for longitudinal interaction\*





# Example. RSS for lateral interaction

Lateral safety distance

$$d_{min} = \mu + \frac{2u_1 + \rho a^{lateral}{max,accel}}{2} \rho + \frac{\left(u_1 + \rho a^{lateral}{max,accel}\right)^2}{2a^{lateral}{min,brake,correct}} - \frac{2u_2 + \rho a^{lateral}{max,accel}}{2} \rho + \frac{\left(u_2 + \rho a^{lateral}{max,accel}\right)^2}{2a^{lateral}{min,brake,correct}}$$

d<sub>min</sub> μ u<sub>i</sub> ρ a<sub>max,accel</sub> a<sub>min,brake</sub> the minimum safe distance minimum lateral distance (parameter) the lateral speed of vehicle *i* the vehicles' reaction time the vehicle's maximum lateral acceleration (high) the vehicle's minimum lateral acceleration (low)

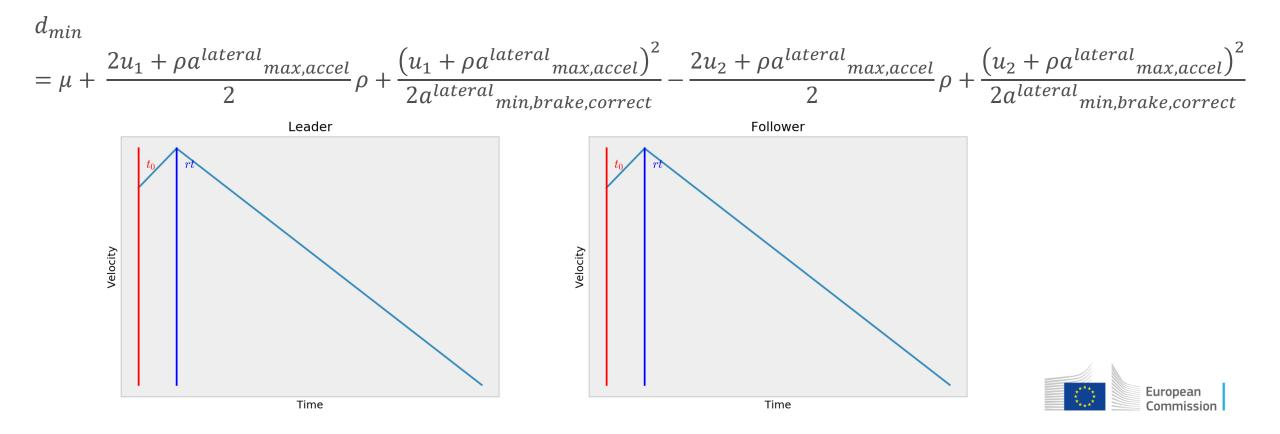






#### Example. RSS for lateral interaction

Lateral safety distance



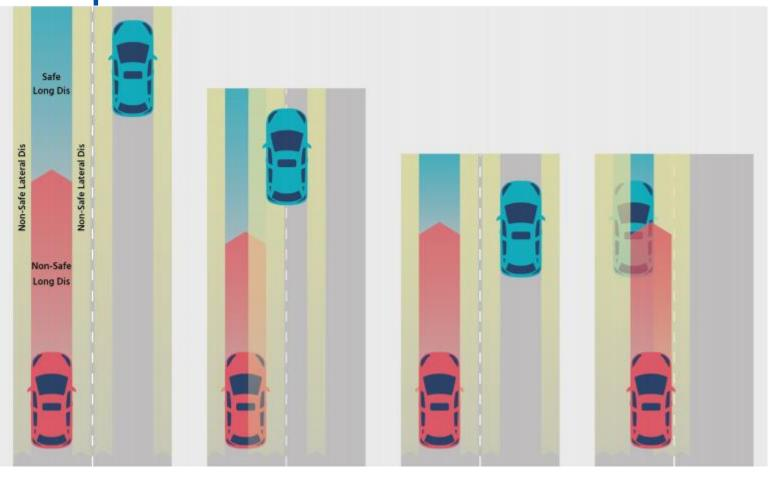
#### Interactions in multiple lanes

A situation is unsafe only if both safety distances are not respected.

Responsibility:

- Keep safe longitudinal distance with vehicles in front.
- Keep safe lateral distance with the vehicles aside.

While performing a lane change in front of another vehicle, an RSS vehicle is **responsible to keep safe longitudinal distance with the new follower.** 



Safe



Safe



# Safety envelope as requirement

- Pros:
  - Transparent and coherent definition of safety conditions
  - Based on physical laws and technological properties
  - Possibility to amend the parameters of the model as technology improves
- Cons:
  - Limits OEMs' choices in setting vehicles' operational strategy
  - If it comes with fixed values of the parameters it may hinder innovation

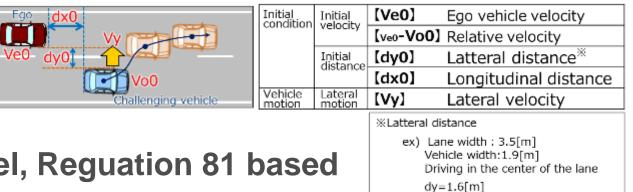


# Safety envelope to define preventable accidents

- In order to combine the positive aspects of the different approaches our proposal is to use safety envelope concept to define which scenarios are preventable
- Pros:
  - The parameters of the safety envelope do not depend from any assumption on the performance of a human driver
  - Not used as a requirement it does not directly affect vehicles' operation strategy
- Cons:
  - It does not allow to assess whether ADSs will be statistically better than human drivers

# Application

Scenario: cut-in for ALKS



- Models used: Japan driver model, Reguation 81 based on TTC, and RSS
- Scenario characterization approach: same as Japan
- Simulation framework: in-house developed using Python



#### The "vehicle" class

- For any vehicle, a predefined desired trajectory is defined using its position and speed in the 2D space for each simulation step. The position corresponds to the centre of gravity of the vehicle
- Basic parameters for each vehicle:
  - Width
  - Length
  - Maximum longitudinal acceleration
  - Maximum longitudinal deceleration
  - Maximum lateral acceleration
- Additional parameters are needed by the different models



#### **Parameter values**

- Unless stated otherwise by one of the models, the parameter values used are:
  - Width = 1.9 [m]
  - Length = 5 [m]
  - Maximum longitudinal acceleration = 3 [m/s<sup>2</sup>]
  - Maximum longitudinal deceleration =  $6 \text{ [m/s^2]} (0.774 \text{ g for the JP model})$
  - Maximum lateral acceleration = 1 [m/s<sup>2</sup>]



#### Vehicle movement

- Each vehicle has a predefined trajectory
- Only for the ego vehicle, for each simulation step, it is checked whether there is reason for avoidance manoeuvres.
- If yes, the avoidance maneuverer is forced
- Otherwise, if the vehicle was never unsafe, it continues with the predefined trajectory
- If it has used avoidance maneuverer, but it is safe now, it continues with constant speed
- The simulation step is set to 0.1 sec



# Application of the Japan Driver model

- Specific parameters:
  - Maximum longitudinal deceleration = 0.774 g [m/s<sup>2</sup>]
  - Reaction time = 0.75 [s]
  - Maximum absolute jerk = 12.65 [m/s<sup>3</sup>]
  - Idling deceleration =  $0.4 \text{ [m/s^2]}$
- If the ego vehicle is behind the cutting in vehicle with TTC < 2 sec:
  - Decelerate with Idling deceleration for Reaction time, and then increase deceleration according to the Maximum absolute jerk until reaching the Maximum longitudinal deceleration



# Application of the driver model implicitly defined in Regulation 81

- The analysis also includes the approach used in the recently approved ALKS regulation and based on the TTC surrogate safety metric. It has been recently showed that its results are not substantially different from the Japanese model\*
- Specific parameters:
  - Maximum longitudinal deceleration = 6 m/s<sup>2</sup>
  - Reaction time = 0.35 [s]
- If the cutting in vehicle is 30 cm inside the lane and

$$TTC \leq \frac{u_{rel}}{6*2} + 0.35 \, sec$$

 Keep constant speed for Reaction time, and then decelerate with Maximum longitudinal deceleration

\* Informal document ACSF-25-18 from Japan submitted to the ACSF 25<sup>th</sup> session



# Application of the RSS model

- Specific parameters:
  - Maximum longitudinal deceleration RSS param = 6 [m/s<sup>2</sup>]
  - Actual maximum longitudinal deceleration = 0.774 g [m/s<sup>2</sup>]
  - Reaction time = 1 [s]\*
  - Maximum absolute jerk = 12.65 [m/s<sup>3</sup>]
  - µ = 0.3 [m]





# Application of the RSS model

The RSS safety rules consider the lateral movement of the other vehicles before the cutting in happens.

Thus, the simulation starts with the cutting in vehicle having 0 lateral speed.

For comparison with the VMAD Driver method, the simulation is extended backwards, so the cutting in vehicle achieves the chosen lateral speed at the chosen lateral and longitudinal distance.

The initial positions of both vehicles change, assuming constant longitudinal speed and maximum lateral acceleration for the cutting in vehicle.



# Application of the RSS model (1/2)

- In every simulation step safe lateral and longitudinal distances are calculated using the RSS formulation.
- If both the lateral and longitudinal distances are less than safe, longitudinal evasive maneuverers start. No lateral evasive manoeuvres are considered in line with the approach proposed by VMAD-SG1 driver model

• For time equal to Reaction time, the speed of the ego vehicle is constant.  $u_{ego}(t) = u_{ego}(t-i)$ 



# Application of the RSS model (2/2)

After Reaction time, the deceleration decreases according to the Maximum absolute jerk.

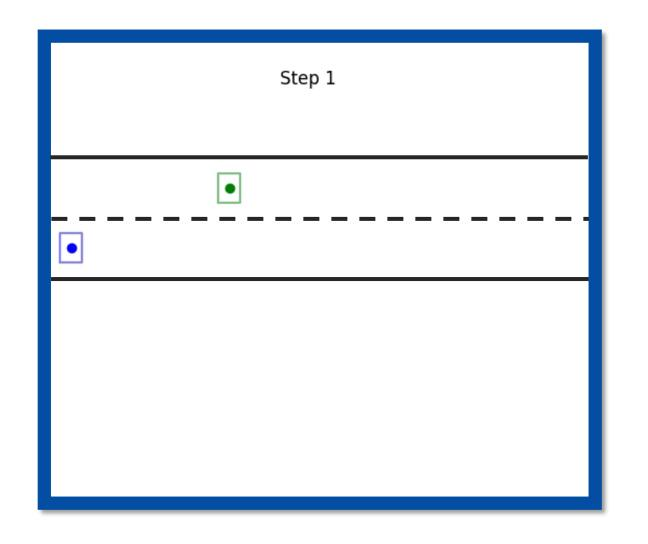
 $acceleration_{ego}(t) = acceleration_{ego}(t - i) - jerk * i$ 

 $u_{ego}(t) = u_{ego}(t-i) - acceleration_{ego}(t) * i$ 

- When the Actual maximum longitudinal deceleration is achieved the vehicle continuous with constant deceleration until it is again safe.  $u_{ego}(t) = u_{ego}(t-i) - deceleration_{max,ego} * i$
- In the notation, *i* is the simulation step, equal to 0.1 sec

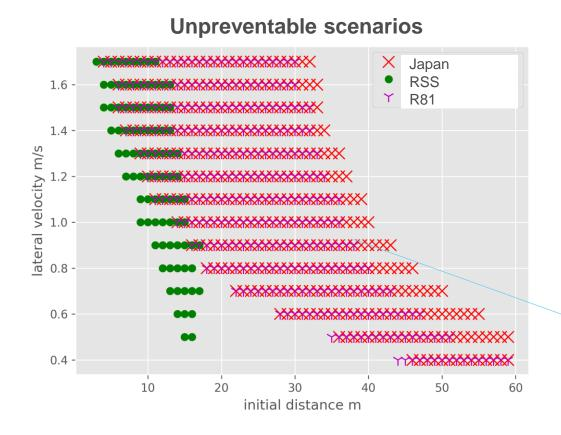


# Application of the RSS model





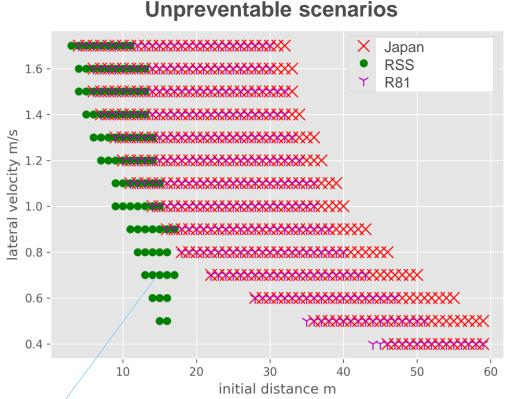
# Comparison of the different approaches



- dy = 1.6 m
- Ego velocity = 60 km/h
- Relative velocity = 50 km/h
  - Calculations confirm that JP and DE models can be considered equivalent (JP model with fewer preventable scenarios)
  - RSS significantly more ambitious in terms of ADS capabilities than the other two



# Comparison between RSS and VMAD Driver

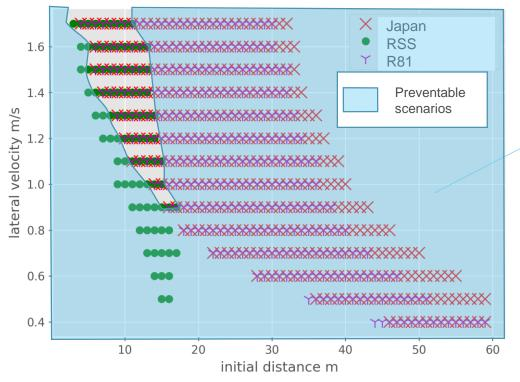


- dy = 1.6 m
  - Ego velocity = 60 km/h
  - Relative velocity = 50 km/h

In these cases, in the JP model, since the ego vehicle does not decelerate (unrealistic situation), the cut-in ends behind it. The RSS instead assumes that the vehicle starts decelerating thus producing an accident.



# Comparison between RSS and VMAD Driver

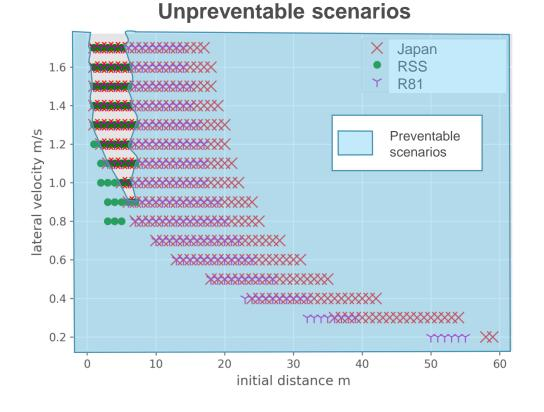


#### Unpreventable scenarios

- Unpreventable scenario are those where both the validated driver model and the safety envelope approach produce an accident
- An ADS cannot be less safe than a human and shall take advantage of the available technologies



### Comparison between RSS and JP

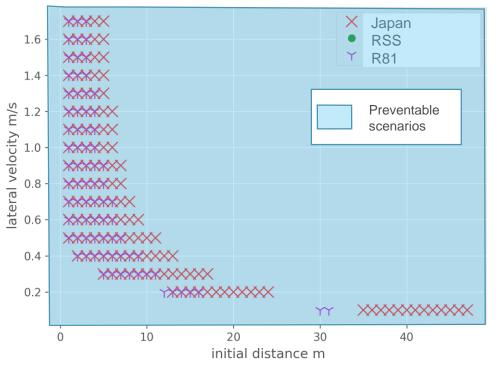


#### • dy = 1.6 m

- Ego velocity = 60 km/h
- Relative velocity = 30 km/h



#### Comparison between RSS and JP



#### Unpreventable scenarios

- dy = 1.6 m
- Ego velocity = 60 km/h
- Relative velocity = 10 km/h



### Positive Risk Balance – Industry

- Similarly to the Japanese one, industry proposal focuses on the definition of a complex **driver model** explicitly taking into account the interaction between the driver and the vehicle
- The driver model is calibrated so that in the simulations the rate of accidents is close to the **rate of accidents on German** motorways
- Differently from the Japanese method the approach does not focus on the definition of preventable scenarios
- The approach is based on the concept of **Positive Risk Balance**
- If from all the simulations carried out the accident rate of the simulated ADS is lower than that of the human driver model, the ADS is safe enough

#### **Positive Risk Balance - limitations**

- Positive Risk Balance approach makes more explicit the concept of "what is safe"?
- It is certainly a proper method to assess the impact of ADSs ex-post
- In the proposed application it lacks transparency and prove of representativeness for
  - The model and the effectiveness of its calibration
  - The number and coverage of scenarios



#### Next steps

- Finalize and validate the **driver model**
- Select/fine tune the safety envelope and agree on its parameters
- Define the assessment approach (preventable scenarios region VS positive risk balance)



# Conclusions

- Japan has proposed a driver model to define traffic scenarios with preventable accidents that should be used to test the capability of automated driving systems.
- The approach is very interesting but presents a **number of limitations** that could limit the scope of its application
- A possible way forward is to combine/replace it by a technology-based model developed on the basis of the safety envelope concept
- Even with **not ambitious assumptions** on the performance of first generation ADSs the model would consider a larger number of preventable scenarios
- In order to cope with the possible limitations of both approaches a combination of the two is suggested in which only the accidents resulting by the application of both models are considered

# Conclusions

- The combination of the two approaches can increase the validity of both.
- Validation and representativeness remain however two issues worth of additional research especially when considering more complex scenarios than the simple ALKS
- Once the first ADS will be on the market, the technology-based approach can fully replace the driver model for assessing the safety of future and more advanced systems



# Thank you



© European Union 2020

Unless otherwise noted the reuse of this presentation is authorised under the <u>CC BY 4.0</u> license. For any use or reproduction of elements that are not owned by the EU, permission may need to be sought directly from the respective right holders.

Slide xx: element concerned, source: e.g. Fotolia.com; Slide xx: element concerned, source: e.g. iStock.com

