

UNITED STATES DEPARTMENT OF TRANSPORTATION

Dynamic Optimization of Connected Vehicle Data

3rd SIP-adus Workshop on Connected & Automated Driving Systems

Carl K. Andersen

U.S. Department of Transportation Federal Highway Administration

15 November 2016



From Connected Vehicle Messages to Transportation Systems Information

- Dynamic Interrogative Data Capture (DIDC) concept
 - Developed by Noblis under contract with USDOT
 - Based on BSM Emulator an Open Source tool to generate connected vehicle data in a simulation environment
 - Dynamically optimizes vehicle messaging generation and transmission in real-time to support system performance measures
 - Allows the transportation system manager to implement dynamically configurable messaging strategies
- Advanced Message Concept Development (AMCD)
 - Developed by CAMP/VTTI team under cooperative agreement with USDOT
 - Implemented DIDC concepts in hardware and software
 - Conduct field trials of system

SIP-adus Innovation of Automated Driving for Universal Services

noblis.

Dynamic Interrogative Data Capture (DIDC)

- DIDC fundamental research question:
 - Is the potential torrent of data from large numbers of wirelessly connected devices so large that...

optimization of data generation and transmission may be necessary... to make at-scale connected vehicle/connected traveler systems technically feasible and financially viable?

BMM/cellular world-view:optimized generation and transmission.... BSM/DSRC world-view: ...optimized roadside filtering.... Full world-view: both of these things need to happen

- DIDC objective:
 - DIDC seeks to optimize the capture and transmission of vehicle-based data under a range of dynamically configurable messaging strategies

noblis.

DIDC Controller – Targets

- The DIDC Controller adjusts the message frequency of DIDC equipped vehicles in order to meet specified targets.
 - The System Manager can set targets for specific message types, e.g., Travel Time, Queues, etc.
- The DIDC Controller can focus snapshot generation at key regions of special interest.
 - Regions can be defined by the System Manager such as intersections or automatically defined by the DIDC Controller when a specific event occurs such a vehicle's Traction Control turning on.

I'm measuring travel times, I need at least five vehicle messages every minute for each 1000 feet of roadway

TRANSPORTATION SYSTEM



In addition to travel times, I'm also measuring queues, I need at least one message every second at each intersection

TRANSPORTATION SYSTEM MANAGER

NODIS DIDC Controller – Triggers

The Transportation System Manager can configure event-driven triggered messages based on an explicitly defined set of preprogrammed rules.



Examples:

- **Queue Message**
 - Triggered by speed <7 mph
- **Turning Movement Message**
 - Triggered by yaw rate > ± 5 degrees/second
- **Traction Control Message**
 - Triggered by traction control system ON

noblis.

DIDC Implications

- Defines a new message set called the Basic Mobility Message (BMM) which exploits the strengths of both BSM and PDM message protocols
- Calibrates vehicle message generation rates depending on the amount of data being generated
 - The DIDC concept is predicated on the assumption that accuracy of estimating transportation performance measures (queue length, travel time, etc.) is less dependent on the amount of message generated and more on the type, time, and location of messages
- Capitalizes on both the DSRC-based RSEs and the cellular networks to minimize gaps in coverage

Advanced Messaging Concept Development (AMCD)







Acknowledgement and Disclaimer



This material is based upon work supported by the U.S. Department of Transportation under Cooperative Agreement No. DTFH6114H00002.

Any opinions, findings, and conclusions or recommendations expressed in this publication are those of the Author(s) and do not necessarily reflect the view of the U.S. Department of Transportation.





Objective and Organization Responsibilities



Objective

Responsibilities

Evaluate the ability of connected vehicles to generate and infrastructure to collect Basic Safety Message (BSM), Probe Data Message (PDM), and Basic Mobility Message (BMM) alternatives using cellular and DSRC communications under simulated data message control schemes, including emulating elements of Dynamic Interrogative Data Collection (DIDC) control where applicable, in real world driving conditions for non-safety critical applications.

CAMP	 Overall program management Administrative coordination with FHWA Technical support and assistance
VTTI	 Technical project management and liaising Implement BSM / BMM / PDM and emulated DIDC Concepts Conduct Field Tests Support Standards Development

Innovation of Automated Driving for Universal Services



Research Topics



Characterize Dual Mode Communication

- DSRC
- Cellular
- Evaluate message control schemes:
 - DIDC
 - PMM
- Message Type Characterization
 - BSM
 - PDM
 - BMM

SIP-adus Innovation of Automated Driving for Universal Services



Project Tasks & Status July 2015 – April 2017

UirginiaTech. Transportation Institute

- Task 1 Technical Project Management *ongoing*
- Task 2 Integration Validation Research
 - 2.1 Test Plan Development *complete*
 - 2.2 Prototype Development *complete*
 - 2.3 Prototype Test Execution *complete*
 - 2.4 Field test Preparation *complete*
 - 2.5 Conduct Field Test planned for November 2016
 - 2.6 Data Analysis and Presentation *planned for December 2016*
- Task 3 Cross-Cutting Standards Support *planned for Q1 2017*

Innovation of Automated Driving for Universal Services



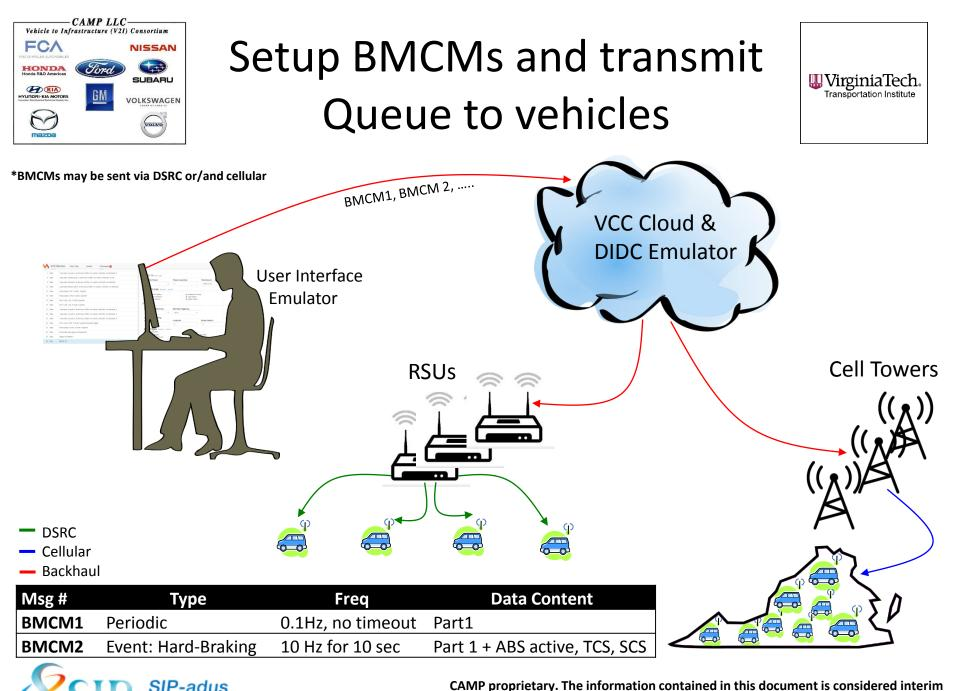
AMCD Message Comparison



ΤΟΡΙϹ	BSM	PDM	BMM
Basis	SAE J2735	SAE J2735-2009 Annex E	Designed for mobility applications
Use	V2V safety applications	Provide information on road, weather and traffic	Support mobility applications
Content	Fixed based on SAE J2945/1	Variable: Part 1 and Part 2 elements	Variable: Part 1 and Part 2 elements. Supports non-standard elements
Message collection frequency	10 Hz	 Variable: single message contains snapshots generated from multiple sources Periodically Event triggered Stop/start conditions 	 Variable: multiple messages generated from multiple sources Periodically Event triggered Stop/start condition Message can contain multiple snapshots
Transmission frequency	10 Hz	Variables based on time or distance and receiver availability	Multiple message sent based on log-normal distribution set for each message thread.
Communication	DSRC	Designed around DSRC	Intended to be multi-modal
Buffering	No buffering	Buffering designed to allow for limited uplink points	Limited buffering
Control scheme	None	Limited: changes the snapshot generation characteristics	Complex: Dynamic Interrogative Data Capture (DIDC) model provides extensive control

Innovation of Automated Driving for Universal Services

SIP-adus

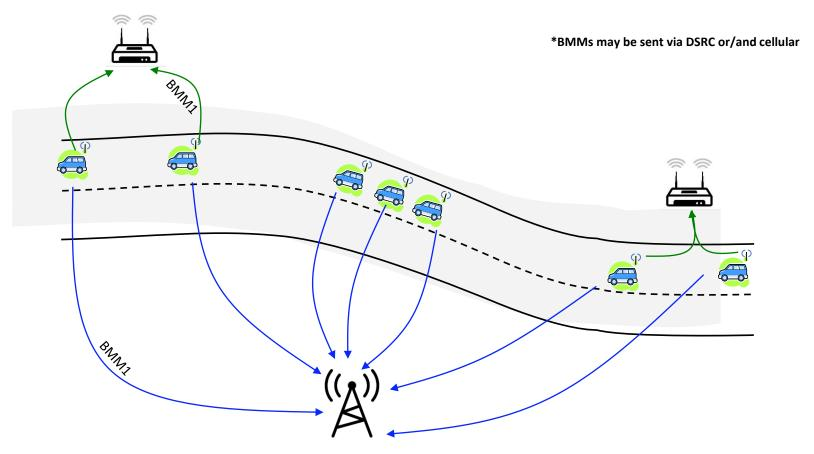


Innovation of Automated Driving for Universal Services



Periodic Snapshots Generated, Packaged into BMM1s, and Transmitted According to BMCM1 Configuration





- DSRCCellular
- Backhaul

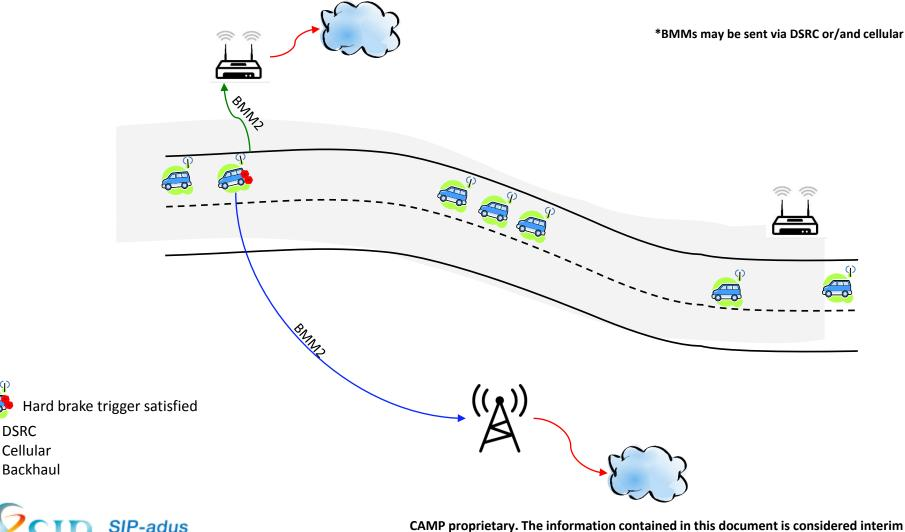
SIP-adus Innovation of Automated Driving for Universal Services



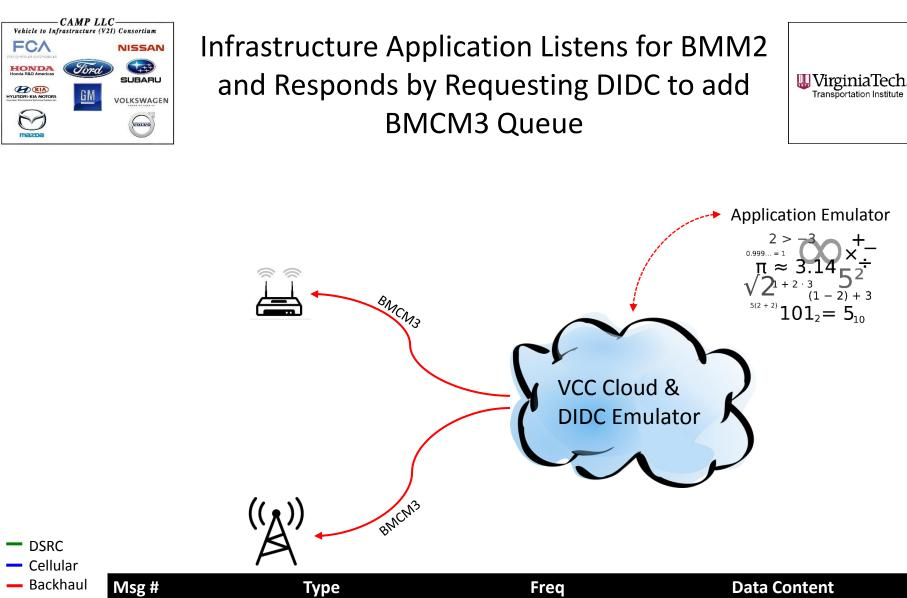
DSRC

Event Snapshot(s) Generated in Response to Hard Brake, packaged into BMM2s and transmitted according to BMCM2 config.





Innovation of Automated Driving for Universal Services



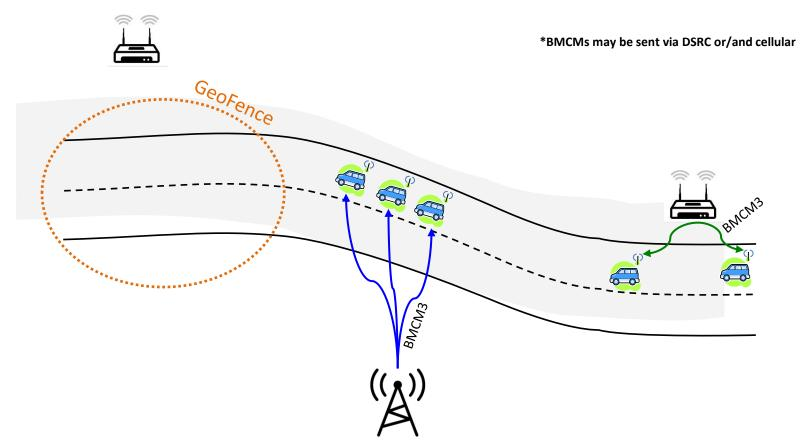
aul Msg #	Туре	Freq	Data Content
BMCM1	Periodic	0.1Hz, not timeout	Part1
BMCM2	Event: Hard-Braking	10 Hz, 10 sec	Part 1 + ABS active, TCS, SCS
BMCM3	Event: Geo-Ref to BMCM2 event	5 Hz, 60 sec	Part 1 + wiper, air temp, atm press
SIP-	adus CA	on contained in this document is considered interim	

Innovation of Automated Driving for Universal Services



Vehicles Receive BMCM3 and Configure a Geofence Trigger





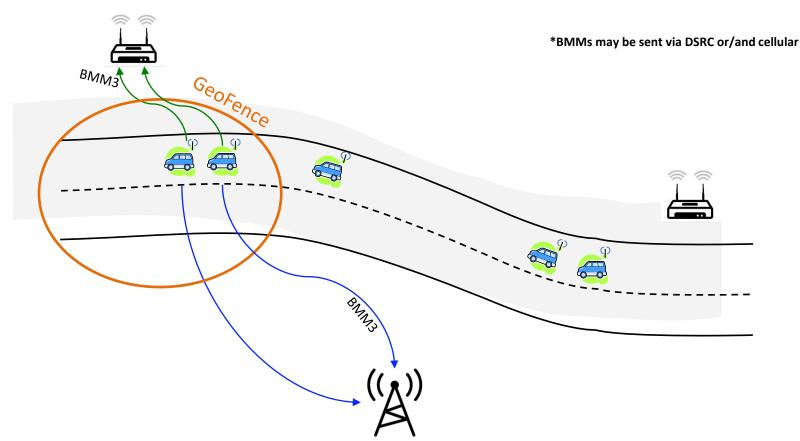
- DSRC
- Cellular
- Backhaul

P SIP-adus Innovation of Automated Driving for Universal Services



Vehicle Transmits BMM3(s) When Inside Geofence





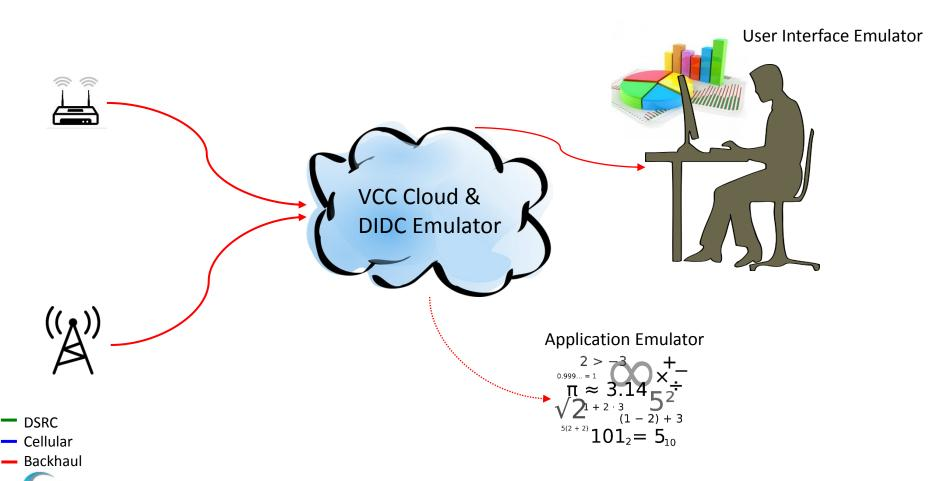
- DSRCCellular
- Backhaul

SIP-adus Innovation of Automated Driving for Universal Services



All BMMs Received are Processed by Infrastructure Applications and Operators to Determine Responses





Innovation of Automated Driving for Universal Services

SIP-adus



Next Step – On-road Testing

Mobility Applications:

- Dynamic re-routing capability
- Travel-time estimates
- Transit bus/parking availability
- Operational use of dynamic data at traffic center
- Lane closure situations
- Stopped school bus notifications
- Pavement maintenance
- Signal timing
- Driver decision support
- Improved work zone safety

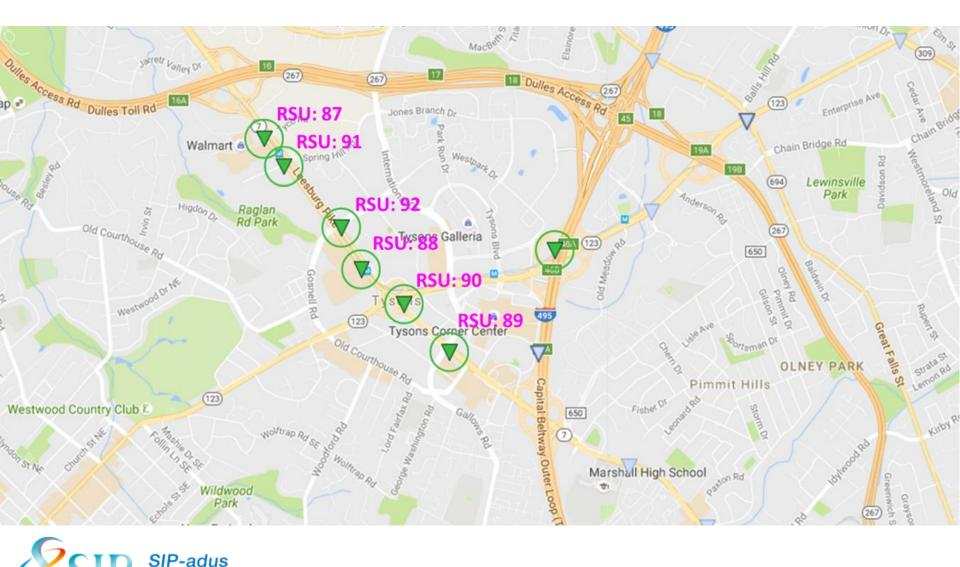
SIP-adus



Innovation of Automated Driving for Universal Services



AMC VCC Testbed



Innovation of Automated Driving for Universal Services



UNITED STATES DEPARTMENT OF TRANSPORTATION



Thank you!

